



## **SUNGROW Charging**

PRODUCTS AND SYSTEM SOLUTIONS



#### Sungrow Deutschland GmbH

Add: Balanstraße 59 81541 München Germany Email: evsales@sungrow-emea.com Website: www.sungrowpower.com



















## SUNGROW CHARGER

CHARGE OUR FUTURE



ABOUT SUNGROW	04
SUNGROW Charging	06
Lean Manufacturing	07
Product Portfolio	08
System Solutions	09
AC Charger	21
DC Charger	27
Hybrid Inverter	35
Battery	37
EnergyCharge	39
SolarCloud	40
SUNGROW Service	45
Project References	46

#### ABOUT SUNGROW

As a key high-tech enterprise in China, Sungrow Power Supply Co., Ltd. (Stock code: 300274) specializes in R&D, production, sales and services of new energy equipment, such as solar energy, wind energy, energy storage, hydrogen energy, electric vehicles, mainly provides photovoltaic inverters, wind energy converters, energy storage system, floating PV system, new energy automotive driving system, EV charging station, renewable hydrogen production system, smart operation and maintenance, and commits itself to providing first-class life cycle solutions of clean energy.

Since the establishment in 1997, the Company has been concentrating on the field of new energy power generation, adhering to market demand orientation, and taking technological innovation as the propellant for development. The Company has cultivated a professional R&D team with solid R&D experiences and strong capabilities of independent innovation. Sungrow has successively undertaken more than 20 national key science and technology programs, led the drafting of multiple national standards, and is one of the few companies in the industry that have mastered a number of independent core technologies.

Photovoltaic inverters, Sungrow's core products, have been accredited by TÜV, CSA, SGS, and other international authorities, and sold to more than 170 countries and regions in the world. Sungrow's cumulative installed capacity of Inverter & converter equipment across the world has been above 515GW by the end of December 2023.

The Company has successively won the awards of China Grand Awards for Industry, National Manufacturing Single Champion Demonstration Enterprise, Top 50 Innovative Chinese Companies, National Intellectual Property Demonstration Enterprise, Global Top 500 New Energy Enterprises, and Best Companies to Work For in Asia. Sungrow is a company with state-level post-doctoral research workstation, a national high-tech industrialization demonstration base, a national enterprise technology center, a national industrial design center, a national green factory, and ranks among the best in the global new energy power generation industry in terms of comprehensive strength.

In the future, Sungrow will adhere to its mission of "Clean power for all", accelerate the development of clean energy power generation system based on the new energy equipment business, innovate and expand new business in the field of clean power conversion technology, keep in close contact with the customers, actively participate in global competition, and strive to build itself into a trusted world-class company.



1997

Founded

2011

Listed on SZSE

**13000** +

40%+ R&D Personnel

100<sub>TOP</sub>

Top 100 Global New Energy

100%

The World's Most Bankable Inverter Brand **RE** 100

All Clean Energy Supply in 2028



## **SUNGROW Charging**

SUNGROW Charging solutions are based on Sungrow 27 years of the experience in power electronics and the design and application of new energy equipment to develop and manufacture leading-edge electric vehicle charging equipment. SUNGROW Charging products are designed to meet the demand for efficient, stable, and safe charging in order to create more benefit and more revenue for clients.

SUNGROW Charging combines Sungrow Photovoltaic (PV) system and Energy Storage System (ESS) to provide an integrated Beyond Charging intelligent solution for charging stations, forming a closed loop of green energy and allowing electric vehicles to use renewable energy.

## **Lean Manufacturing**

Comprehensive capacity of 140GW+, annual capacity of charger over 1GW



Sungrow headquarters factory provides shipments worldwide





Overseas factories with annual capacity of 25GW managing shipments to India and the United States market



Lean R&D and design create reliable products



Lean production process controls the details

## **Product Portfolio**

SUNGROW Charging offers both DC and AC chargers, all equipped with the iEnergyCharge monitoring platform. These chargers can function independently or in conjunction with PV and ESS systems, forming Sungrow's Beyond Charging solution, suitable for a wide range of applications.

Additionally, Sungrow chargers feature advanced functions such as Adaptive Load Management (ALM), Dynamic Load Balance (DLB), and Dynamic Load Management (DLM) to ensure optimal power distribution and prevent overloads.

#### **AC EV charging products**







 AC22E-G2 (socket version)



 AC011E-01 AC007E-01



 AC007UK-01 AC007UK-01 L1

#### DC EV charging products



• IDC480E




• IDC180E



IDC30E

## **Residential Beyond Charging solutions**

#### AC EV chargers



#### Energy management device



\*G1: 1st Generation, G2: 2nd Generation

#### Hybrid inverters



- SH5.0/6.0/8.0 /10RT-20
- SH12/15/20/25T
- SH3.0/3.6/5.0/6.0RS

#### PV inverter



• SG5.0/6.0/7.0/8.0 /10/12RT-P2

#### Batteries



- SBR096/128/160 /192/224/256
- SBH100/150/200 /250/300/350/400

#### **C&I Beyond Charging solutions**

#### DC EV chargers



- IDC30E
- IDC180E
- IDC480E

#### **EMS**



#### Energy storage system



## Monitoring platforms / APPs

#### iEnergyCharge

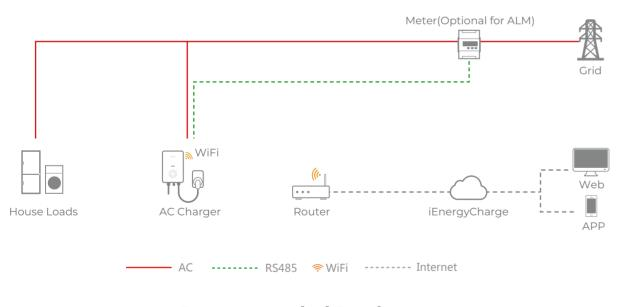


#### iSolarCloud





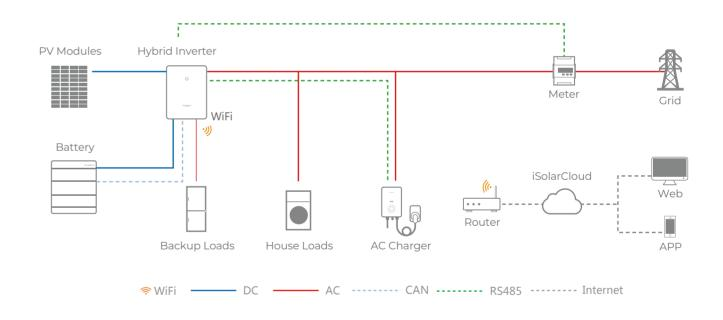
## Private: AC Charger 7/11/22kW Stand-alone Solution



#### **Recommended Products**



## Private V1.0: AC Charger 7/11/22kW PV+ESS+Charger Solution



**Recommended Products** 

10RT-20

SH5.0/6.0/8.0/ SBR064/096/128/160/192/224/256 One/Three-phase

SBH100/150/200/250/300/350/400

Meter (Optional for ALM)

iSolarCloud

10

Hybrid Inverter

SH3.0/3.6/4.0/

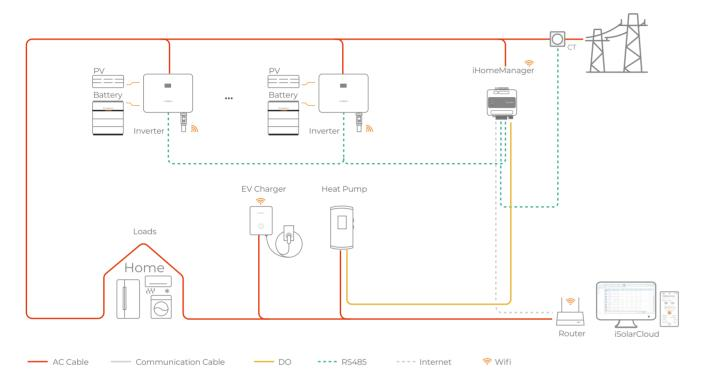
5.0/6.0RS

AC Charger

AC007/011E-01 AC007UK-01

AC22E-01

## Private V2.0: AC Charger 22kW PV+ESS+Charger — iHomeManager Solution



<sup>\*</sup>The iHomeManager supports both wired and wireless communication with EV Chargers.

## **Recommended Products**





Hybrid Inverter





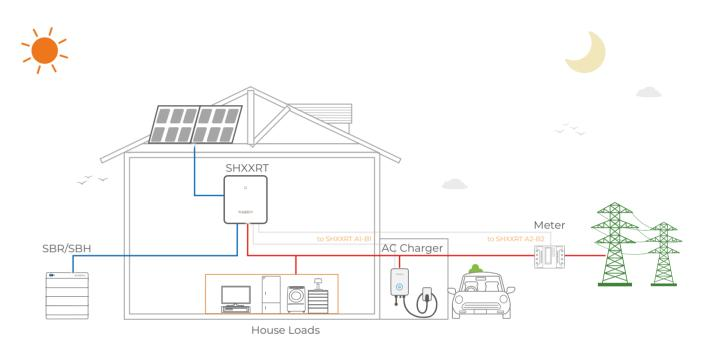




iSolarCloud


## **Zero-carbon Life Home Charging**

SUNGROW Charging combines Sungrow Photovoltaic (PV) system and Energy Storage System (ESS) with an intelligent Operation and Maintenance (O&M) management platform to provide an integrated Beyond Charging intelligent solution for charging stations. While meeting the need for efficient, stable, and safe charging, it also provides the opportunity for revenue generation from photovoltaic power generation and charging. As a result, allowing electric vehicles to use renewable energy reduces the use of conventional energy and helps achieve the carbon neutrality goal.

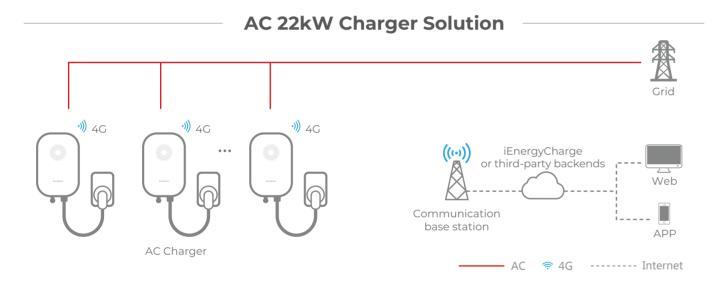


#### **Benefits of Sungrow's Beyond Charging Solution**

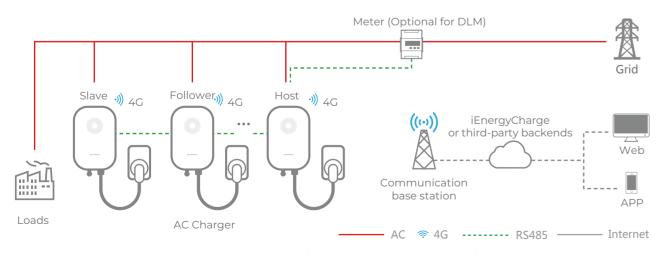
- Deliver one-stop design, commissioning, O&M.
- Address the issue of insufficient power distribution capacity in charging stations.
- Alleviate the load on the power supply during peak periods.
- Implement an Energy Storage System (ESS) to enable off-grid (during utility grid outage), improving the reliability of charging and reduce charging costs via increasing green electricity usage, peak shaving, and valley filling.
- Integrated Energy Management System (EMS) allocates energy to each unit within the system, maximizing energy utilization efficiency.
- Achieve a closed loop of green energy to enhance the utilization of clean energy and decrease carbon emissions and reduce the electricity cost.



# Semi-public & Public Destination Charging: AC 22kW/DC 30kW Charger Solutions

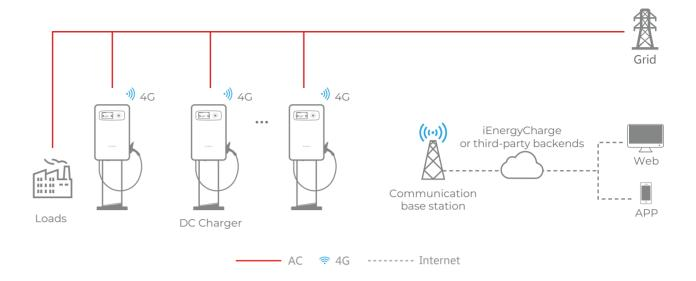


## AC 22kW Charger DLB/DLM Solution

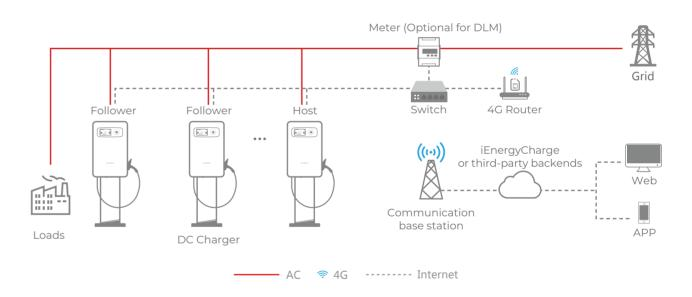


<sup>\*</sup> When the loads and chargers are connected to the same point of connection, DLM function is needed for dynamic load management. When only chargers are connected to the point of connection, the DI-B function is required for dynamic load balance.

### **DC 30kW Charger Solution**

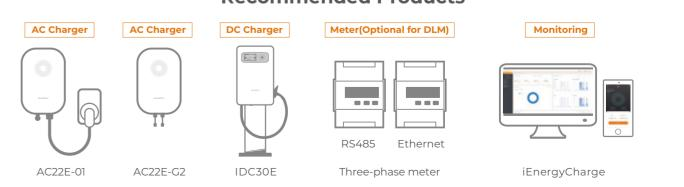


## DC 30kW Charger DLB/DLM Solution



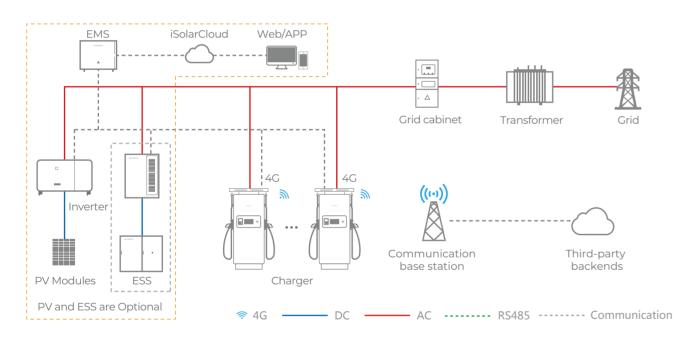
<sup>\*</sup> When the loads and chargers are connected to the same point of connection, DI-M function is needed for dynamic load management. When only chargers are connected to the point of connection, the DI-B function is required for dynamic load balance.

#### **Recommended Products**

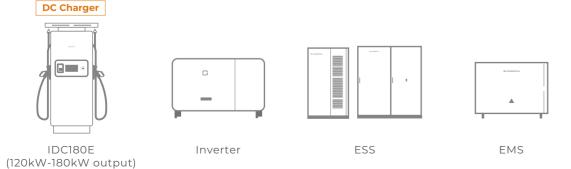




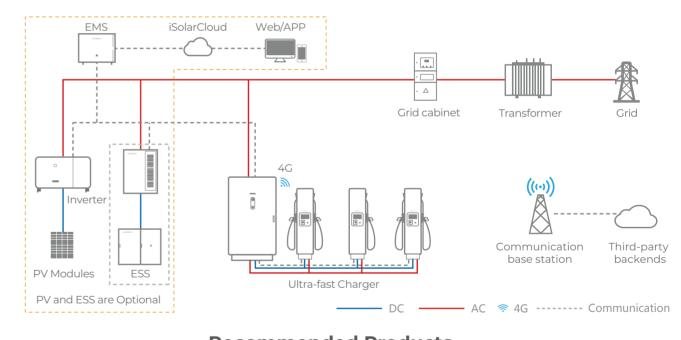
## Public Fast Charging: 180kW DC Charger Solution



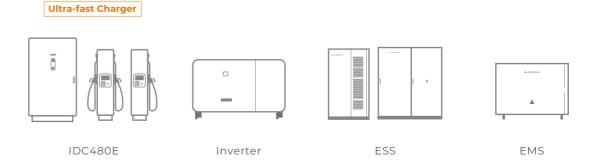
#### **Recommended Products**



## Public Ultra-fast Charging: 480kW DC Charging Solution



## Recommended Products





# **Benefits of Beyond Charging Solution for Public Scenarios**

#### **Challenges for Fast Charging Stations**

- Fast charging stations pose significant challenges to the utility grid due to their high charging power. This results in utility grid pollution.
- It is difficult to enlarge distribution capacity to meet the growing electricity demand of charging station.
- Fast charging stations require large amounts of power, leading to high charging costs. The huge energy consumption leads to the financial burden during operating these stations.
- During periods of peak power consumption, high power EV chargers are unable to operate at full capacity. This reduces the availability of charging station and causes charging delay for users.

#### **Benefits of Sungrow's Beyond Charging Solution**

- Delivering one-stop design, commissioning, O&M.
- EMS+AI algorithm for intelligent control strategy and complete system solutions.
- Competitive advantage in reducing energy cost via increasing green electricity usage, peak shaving, and valley filling
- Reducing the impact on utility grid, alleviating the restriction of distribution capacity and avoiding expensive extension of grid connection.
- Ability to operate off-grid (during utility grid outage), improving the reliability of the charging.
- Increasing availability of charging stations.
- Enable electric vehicles to reduce carbon emissions via utilization of green electricity.



PRODUCT PORTFOLIO

# AC007UK-01 AC007UK-01L1

7kW AC charger for electric vehicles







- Integrated with 6mA DC fault current detection
- IP65 protection suitbale for both indoor and outdoor usage
- Integrated with PEN fault protection

## SMART MANAGEMENT

- Beyond charging maximum usage of solar energy together with Sungrow hybrid inverter \*\*
- · Control and visualization available on App
- Adaptive load management to prevent overload \*\*\*

## FLEXIBLE APPLICATION

- Different charging modes to fit all needs \*
- · Compatible with electric vehicles by AC type2 plug
- · Capable of OCPP 1.6J communication

- · Support various options for authentication
- · Time-saving installation by wall-mounting or with stand column \*\*\*\*

Technical parameters	AC007UK-01 L1	AC007UK-01		
AC Input				
Nominal grid voltage	230 Va	ac (±10 %)		
Nominal grid frequency	50 H	z / 60 Hz		
AC Output				
Max. charging power	7.	.4 kW		
Max. charging current	;	32 A		
Protection & Function				
Integrated DC fault current detection	Yes	s, 6 mA		
Overload protecion		Yes		
Over-temperature protection		Yes		
Surge protection	AC	Type II		
PEN protection		Yes		
Mechanical impact protection		IK08		
ALM ( Adaptative load management )		Yes		
User interface & Communication				
Display	LED indic	cator and App		
Authentication	RFID-card / iEnergyCharge App	RFID-card / iSolarCloud App		
Charging mode		Eco charging / Fast Charging / Schedule Charging / Customized charging		
Communication interface	WLAN, RS485 (to external meter)	WLAN, RS485 (to Sungrow inverter)		
Communication protocol	OC	PP 1.6 J		
Gerneral data				
Dimensions ( W * H * D )	205 mm * 3	10 mm * 92 mm		
Weight	4	i.2 kg		
Installation method	Wall-mour	nting ( default )		
IIIStaliation method	Stand colu	mn ( optional )		
Degree of protection		IP65		
Operating ambient temperature range	-30°	C - 50°C		
Allowable relative humidity range	5 % - 95 % ( n	non-condensing )		
Cooling method	Natural	convection		
Max. operating altitude	≤ 2	2000 m		
AC cable specification	Cross-sect	tion 6 mm² * 3		
Charging connector	AC	AC Type 2		
Charging cable length		7 m		
Standby self-consumption		<5 W		
Warranty	3 years ( standard )	5 years ( standard )		
Compliance	UKCA, No.1467, EN / IEO	C 61851-1, EN / IEC 61851-21-2		

<sup>\*</sup> Setting of different charging modes is available on iSolarCloud.

<sup>\*\*</sup> AC charger AC007UK-01 is compatible with Sungrow 1-phase hybrid inverter SHRS.

<sup>\*\*\*</sup> Additional smart meter is required and can be ordered separately. Please consult Sungrow for more information.

<sup>\*\*\*\*</sup> Stand column can be ordered separately. Please consult Sungrow for more information.

# AC007/011E-01

7kW / 11kW AC charger for electric vehicles







- Integrated with 6mA DC fault current detection
- IP65 protection suitable for both indoor and outdoor usage



- Different charging modes to fit all needs \*
- · Compatible with electric vehicles by AC Type2 plug

## **SMART MANAGEMENT**

- Beyond charging maximum usage of solar energy together with Sungrow hybrid inverter \*\*
- · Control and visualization available on App



- Support various options for authentication
- · Time-saving installation by wall-mounting or with stand column \*\*\*

Technical parameters	AC007E-01	AC011E-01		
AC input				
Grid voltage	1 / N / PE, 230 Vac ( ± 20 % )	3 / N / PE, 400 Vac ( ± 20 % )		
Nominal grid frequency		z / 60 Hz		
Earthing system	Т	T, TN		
Max. input current	32 A (1-phase)	16 A ( 3-phase )		
Standby self-consumption		< 5 W		
AC output				
Max. charging power	7.4 kw	11 kW		
Max. charging voltage	23	30 Vac		
Max. charging current	32 A (1-phase)	16 A ( 3-phase )		
Protection & Function		( ) ( )		
Integrated DC fault current detection	Ye.	s, 6mA		
Overload protection		Yes		
Over-temperature protection		Yes		
Surge protection		Yes		
Ground fault monitoring		Yes		
ALM (adaptive load management)		Yes		
Automatic phase switching	/	Yes		
User interface	,			
Display	LED ind	licator / App		
Authentication	LED indicator / App  RFID-card / iSolarCloud App			
Firmware update	OTA			
RFID system	Mifare ISO 14443 A			
Charging mode	Eco charging / Fast charging / Scheduled charging / Customized chargi			
Communication interface		o Sungrow inverter )		
Mechanical data	WLAN, KS+05 ( t	o surigrow inverter )		
	20F mana * 7	10 mm * 92 mm		
Dimensions (W*H*D)				
Weight	4.2 kg	3.8 kg		
Installation method		nting ( default )		
AC -		mn (optional)  Cross-section 5 * 2.5 mm <sup>2</sup>		
AC cable specification	Cross-section 3 * 6 mm <sup>2</sup>			
Charging cable length		7 m		
Charging connector	I.	ype 2		
Environmental data		10.5		
Enclosure rating		IP65		
Mechanical impact protection	IK08			
Operating ambient temperature range	-30 °C - 50 °C			
Allowable relative humidity range	5 % - 95 % ( non-condensing )			
Max. operating altitude	20	000 m		
General data				
Compliance	EN 300 328, EN 300 330, EN 301 489-1 / 3 / 17, EN IEC 61000-6-1 / 3, EN IEC 61851 21, EN IEC 62311			
Warranty	5 years ( standard )			

<sup>\*</sup> Setting of different charging modes is available on iSolarCloud.

<sup>\*\*</sup> AC charger AC007E-01 is compatible with Sungrow 1-phase hybrid inverter SHRS and AC011E-01 compatible with 3-phase hybrid inverter SHRT / SHRT-20.

<sup>\*\*\*</sup> Stand column can be ordered separately. Please consult Sungrow for more information.

## AC22E-01

## 22kW AC charger for electric vehicles

## Preliminary





### RELIABLE AND SAFE

- Integrated with 6mA DC fault current detection
- IP65 protection suitable for both indoor and outdoor usage

### FLEXIBLE APPLICATION

- Available in two power outputs 3-phase 11kW and 22kW
- Capable of OCPP 1.6J communication
- Different charging modes to fit all needs \*\*\*

## SMART MANAGEMENT

- Beyond charging maximum usage of solar energy together with Sungrow hybrid inverter \*
- · Capable of load management and balancing to prevent overload \*\*
- · Control and visualization via App

- Integrated with MID-certified meter to accurately measure electricity usage
- Support various options for authentication
- · Time-saving installation by wall-mounting or with stand column options

Technical parameters	AC22E-01		
AC input			
Grid voltage	3 / N / PE, 230 V / 400 V		
Nominal grid frequency	50 Hz / 60 Hz		
Earthing system	TT/TN		
Max. input current	32 A		
Standby self-consumption	< 6.5 W		
AC output			
Max. charging power	22 kW / 11 kW ( configurable )		
Max. charging voltage	230 V / 400 V		
Max. charging current	32 A / 16 A ( configurable )		
Protection & Function	32777 3777 3871 3871 3871 3871 3871 3871 3		
Integrated DC fault current detection	Yes, 6 mA		
Overload protection	Yes		
Over-temperature protection	Yes		
Surge protection	Yes		
Ground fault monitoring	Yes		
ALM (Adaptive load management)	Yes		
Automatic phase switching	Yes		
User interface	103		
Display	LED indicator and App		
Authentication	Plug & play / RFID-card / iSolarCloud App / iEnergy Charge App		
Firmware update	OTA		
RFID system	Mifare ISO 14443 A		
Energy metering	MID-certified meter ( optional )		
Metering accuracy	Class B		
Metering accuracy	OCPP / Plug & play / EMS by iEnergyCharge		
Charging mode	Eco charging / Fast charging / Scheduled charging / Customized charging		
Charging mode			
	by iSolarCloud		
Communication interface	RS485 (to inverter / meter )		
Communication protocol ( charger to CCMC)	WLAN / Ethernet / 4G ( to cloud )		
Communication protocol ( charger-to-CSMS )  Mechanical data	OCPP 1.6 J		
	21/ *7/5 *125		
Dimensions (W*H*D)	214 mm * 346 mm * 125 mm		
Weight	< 6.65 kg		
Installation method	Wall-mounting ( default )		
AC as ble an acification	Stand column ( optional )		
AC cable specification	Cross-section 5 * 6 mm <sup>2</sup>		
Charging cable length	7 m		
Charging connector	Type 2		
Environmental data			
Enclosure rating	IP65		
Mechanical impact protection	IK10		
Operating ambient temperature range	-30 °C - 50 °C		
Allowable relative humidity range	5 % - 95 % ( non-condensing )		
Max. operating altitude	3000 m		
Cooling method	Natural convection		
General data			
Compliance	EN 300 328, EN 300 330, EN 301 489-1 / 3 / 17 / 52, EN 301 908-1 / 13, EN 506		
	EN 50665, EN IEC 61851-1, EN IEC 61851-21-2, EN IEC 62311, EN 62479		
Warranty	3 years (standard)		

<sup>\*</sup> Additional smart meter required.

<sup>\*\*</sup> Compatible with Sungrow hybrid inverter SHRT / SHRT-20.

<sup>\*\*\*</sup> Only available with Sungrow hybrid inverter in iSolarCloud.

## AC22E-G2

## 22kW AC charger for electric vehicles

#### **Preliminary**







- Integrated with 30mA AC fault current detection
- Certified with EMC Class B protection for safe use in public and residential scenarios
- IP55 protection suitable for both indoor and outdoor usage

## **SMART MANAGEMENT**

- · Capable for load management and balancing to prevent overload
- · Control and visualization via App

## FLEXIBLE APPLICATION

- Compatible with 3-phase and 1-phase AC connection
- Capable of OCPP 1.6J communication
- Support various options for network connection

- Integrated with MID-certified meter to accurately measure electricity usage
- Support various options for authentication
- · Time-saving installation by wall-mounting or with stand column options

AC Input		
AC Input	7 (3) (35 070 ) (400 ) (400 ) (400 )	
Grid voltage	3 / N / PE, 230 V / 400 V ( ± 20 % )	
Nominal grid frequency	50 Hz / 60 Hz	
Earthing system	TT/TN	
Max. input current	32 A	
Standby self-consumption	< 6.5 W	
AC Output		
Max. charging power	22 kW or 11kW @ 3-phase connection ( configurable ) 7.4 kW @ 1-phase connection	
Max. charging voltage	230 V / 400 V	
Max. charging current	32 A @ 22 kW and 7.4 kW outputs 16 A @ 11 kW output	
Protection & Function		
Integrated DC fault current detection	Yes, 6 mA	
Integarted AC fault current detection	Yes, 30 mA	
Overload protecion	Yes	
Over-temperature protection	Yes	
Surge protection	Yes	
Ground fault monitoring	Yes	
ALM ( Adaptative load management )	Yes *	
User interface		
Display	LED indicator and App	
Authentication	Plug & play / RFID-card / iEnergyCharge App	
Firmware update	Over-the-air ( OTA )	
RFID system	Mifare ISO 14443 A	
Energy metering	MID-certified meter integrated	
Metering accuracy	Class B	
Communication interface	RS485 / WLAN / Ethernet / 4G	
	OCPP 1.6 J	
Communication protocol ( charger-to-CSMS )	Ready for OCPP 2.0.1	
Mechanical data	Reddy for Oor 1 2.0.1	
Dimensions (W*H*D)	214 mm * 346 mm * 125 mm	
Weight	< 5 kg	
	Wall-mounting ( standard )	
Installation method	Stand column ( optional )	
AC cable specification	Cross-section 5 * 6 mm <sup>2</sup>	
to cubic specification	Type-2 socket outlet without shutter ( standard ) **	
Charging connector	Type-2 socket outlet with shutter ( optional )	
Environmental data		
Enclosure rating	IP55	
Mechanical impact protection	IK10	
Operating ambient temperature range	-30 °C - 50 °C	
Allowable relative humidity range	5 % - 95 % ( non-condensing )	
Max. operating altitude	3000 m	
Cooling method	Natural convection	
EMC	Class B	
General data		
	EN 300 328, EN 300 330, EN 301 489-1 / 3 / 17 / 52, EN 301 908-1 / 13, EN 506	
Compliance	EN 50665, EN IEC 61851-1, EN IEC 61851-21-2, EN IEC 62311, EN 62479	

<sup>\*</sup> Additional meter is required to install externally to enable adaptive load management

<sup>\*\*</sup> Charging cable of Model 3 type with length of 7.5 m can be purchased separately. Please consult Sungrow for more information.

## IDC30E

30kW Fast DC charger for electric vehicles





## RELIABLE

- IP65 protection and C5 anti-corrosion
- Product design lifecycle over 10 years
- Innovative design without additional filter mat to enjoy maintenance free

#### FLEXIBLE APPLICATION

- Adaptive voltage range 200 1000 Vdc, compatible with new electric vehicles
- · Compatibility with PV-ESS system reserved

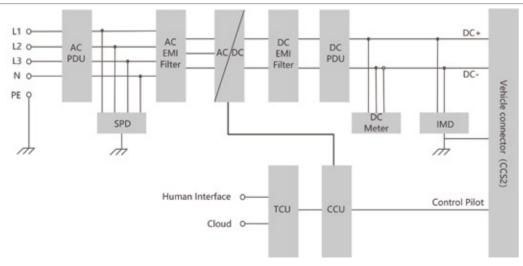
## EFFICIENT

- Max. efficiency up to 96.5 %
- Dynamic load management to optimize EV charging
- · Independent air duct design to achieve efficient cooling

## USER FRIENDLY

- Support various options for authentication and payment \*
- Suitable for C&I and residential usage with EMC Class B
- Environmental friendly with extremely low noise < 50 dB(A)

#### CIRCUIT DIAGRAM



 $\fbox{$ @ 2024 \, Sungrow \, Power \, Supply \, Co, \, Ltd. \, All \, rights \, reserved. \, Subject \, to \, change \, without \, notice. \, Version \, 3 \, } }$ 

Technical parameters	IDC30E
Charging connector	
Connector type	CCS2
EVSE-vehicle protocol	DIN SPEC 70121, ISO 15118
Number of EV served	1
Cable length	5 m
DC Output	
DC output power	30 kW
DC output voltage	200 Vdc - 1000 Vdc
DC output current	80 A
AC Input	
Grid voltage	3 / N / PE, 400 Vac ( ± 10 % )
Nominal grid frequency	50 Hz
Grid frequency range	45 Hz - 55 Hz
Earthing system	TN-C, TN-S, TN-C-S, TT
Nominal input current	46 A
	52 A
Max. input current	> 0.99
Power factor	
Total harmonic distortion (THDi)	< 5 % at full output power
Overvoltage category	III
Efficiency May officiency	00.5 %
Max. efficiency	96.5 %
Protection	Vac
Over / under voltage protection	Yes
Over-current protection	Yes
Short-circuit protection	Yes
Over-temperature protection	Yes
Surge protection	Yes
User interface	
Display	7-inch color touch screen
Language	English ( default )
	Other languages available by firmware upgrade
Authentication	RFID-card, Plug & Play, Auto-charge ( default )
	Plug & Charge, Payment terminal ( optional )
Firmware update	Over-the-air ( OTA ) by iEnergyCharge
RFID system	ISO / IEC 14443 A / B, ISO / IEC 15693
Energy metering	MID metering ( CE compliant )
2.16.356.61.1.3	Eichrecht / PTB compliant ( optional )
Communication interface	4G, Ethernet, WLAN
Communication protocol (charger to CSMS)	OCPP 1.6 J
Communication protocol (charger-to-CSMS)	Ready for OCPP 2.0.1
Emergency stop	Yes, integrated
Mechanical data	
Dimensions (W*H*D)	500 mm * 800 mm * 288 mm
Weight	53 kg
Installation method	Wall-mounting ( default )
mstallation method	Stand column, trolley (optional)
Mechanical impact protection	IK10 **
Environmental data	
Degree of protection	IP65
Anti-corrosion degree	C5
Operating ambient temperature range	-35 °C - 55 °C
Allowable relative humidity range	5 % - 95 % ( non-condensing )
Max. operating altitude	≤ 2000 m
Cooling method	Smart forced air cooling
Noise (typical)	≤ 50 dB ( A )
EMC	Class B
General data	
- Constant data	EN IEC 62311, EN IEC 61851-1 / 21, EN IEC 61000-6-1 / 2 / 3 / 4, EN 61851-23 / 24, EN 301 908
Compliance	1 / 2 / 13, EN 301 511, EN 301 489 -1 / 3 / 17 / 52, ESTI / EN 300 330, ESTI / EN 300 328, IEC
	61851-1 / 23 / 24, DIN SPEC 70121, DIN SPEC 70122
Warranty	3 years ( standard )
vvaii ality	5 years (startuard)

<sup>\*</sup> Payment terminal is an optional feature. Please consult Sungrow for more information.

© 2024 Sungrow Power Supply Co., Ltd. All rights reserved. Subject to change without notice. Version 3

<sup>\*\*</sup> The mechanical impact protection degree of HMI is IK08.

## IDC180E

120kW-180kW Fast DC charger for electric vehicles





#### RELIABLE AND SAFE

- IP65 protection and C5 anti-corrosion
- Product design lifecycle over 10 years
- Innovative design with no additional filter mat for maintenance free operation

## USER FRIENDLY

- Supports multiple authentication and payment options \*
- 10-inch touch screen displays more information to start charging effortlessly
- Charging cable management system for premium user experience

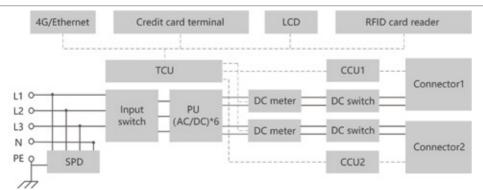
#### **EFFICIENT AND SMART**

- Max. efficiency up to 96.5%

### FLEXIBLE APPLICATION

- new electric vehicles
- Plug & charge, easy to commission and use
- · Compatibility with PV-ESS system reserved

#### **CIRCUIT DIAGRAM**



 $\fbox{\ \ \, @ 2024 \, Sungrow \, Power \, Supply \, Co., \, Ltd. \, All \, rights \, reserved. \, Subject \, to \, change \, without \, notice. \, Version \, 3}$ 

- Dynamic load management to optimize EV charging
- · Independent air duct design to achieve efficient cooling

## • Adaptive voltage range 200-920Vdc, compatible with

Technical Data	IDC180E	
Charging connector		
Connector type	Outlet #1: CCS2	
Number of EV served	Outlet #2: CCS2 2	
	5 m	
Cable length	7 m ( optional )	
Cable management system	Yes	
EVSE-vehicle protocol	DIN SPEC 70121 ISO 15118	
DC output	150 15110	
DC output power	Max. 180 kW * 1 or 90 kW * 2	
DC output voltage	200 Vdc - 920 Vdc Outlet #1: CCS2 250 A or 380 A ( optional )	
DC output current	Outlet #1: CC32 250 A or 380 A ( optional )	
AC input		
Grid voltage	3 / N / PE, 380 Vac / 400 Vac ( ± 10 % )	
Nominal grid frequency Earthing system	50 Hz / 60 Hz	
Rated input current	TN-C / TN-S / TN-C-S / TT 289 A	
Power factor	≥ 0.99	
Total harmonic distortion (THDi)	< 5 % at full output power	
Overvoltage category		
Standby self-consumption	≤ 48W	
Efficiency Max. efficiency	96.5 %	
Protection	30.3 //	
Overload protection	Yes	
Over/under voltage protection	Yes	
Over-current protection	Yes	
Short-circuit protection	Yes	
Leakage current protection	Yes	
Over-temperature protection	Yes	
Surge protection Emergency stop	Yes Yes	
User interface	103	
Display	10-inch color touch screen	
Language	English (standard)	
5 5	Other languages available by firmware upgrade RFID-card / Plug & play / Auto-charge ( standard )	
Authentication	Plug & charge / Debit or credit-card (optional)	
Firmware update	OTA ( over-the-air ) by iEnergyCharge	
RFID system	ISO / IEC 14443 A / B ISO / IEC 15693	
Energy metering	MID-certified meter integrated Eichrecht / PTB-certified meter integrated ( optional )	
Communication interface	WLAN / Ethernet / 4G	
Communication protocol (charger-to-CSMS)	OCPP 1.6 J	
Mechanical data	Ready for OCPP 2.0.1	
Dimensions (W*H*D)	930 mm * 1930 mm * 615 mm	
Weight	≤ 500 kg	
Installation method	Floor mounted	
AC cable specification	Min. 150 mm² Max. 240 mm²	
Environmental data		
Enclosure rating	IP65	
Anti-corrosion degree	C5	
Mechanical impact protection  Operating ambient temperature range	IK10 ** -35 °C - 55 °C	
Allowable relative humidity range	-35 °C - 35 °C 5 % - 95 % ( non-condensing )	
3 5	≤ 2000 m	
Max. operating altitude		
Max. operating altitude Cooling method	Smart forced air cooling	
Cooling method	≤ 65 dB ( A )	
	S S S S S S S S S S S S S S S S S S S	
Cooling method  Noise (typical)  General data	≤ 65 dB ( A ) at 1 m distance / 25 °C, at full output power ETSI / EN 300 328, EN 300 330, EN 301 489-1 / 3 / 17 / 52, ETSI / EN 301 908-1 / 13, EN 50665, BS /	
Cooling method Noise (typical)	≤ 65 dB (A)	

f Authentication via debit or credit card is optional and requires payment terminal integrated in IDC180E. Please consult Sungrow for more information.

© 2024 Sungrow Power Supply Co., Ltd. All rights reserved. Subject to change without notice. Version 3



<sup>\*\*</sup> The mechanical impact protection degree of HMI is IK08.

## IDC480E

480kW Ultra-fast charging system for electric vehicles

Preliminary







### **RELIABLE AND SAFE**

- · Power cabinet with innovative Isolated air-cooling technology
- IP65 protection and C5 anti-corrosion
- Long lifespan over 10 years
- Self-designed and own-manufactured power modules
- · Carefree maintenance without replacement dust filter mat and cooling liquid in power cabinet
- · Eco-friendly with degradable fluid for liquid cooling user terminal

### **EFFICIENT AND SMART**

- Max.480kW ultra fast charging
- Max.efficiency up to 96.5%
- · Dynamic power allocation by 30kW granularity
- · No power losses with liquid pump in power cabinet

## USER FRIENDLY

- Adaptive voltage range 200-1000Vdc Supports multiple authentication and payment options
- Counterweight cable management system for premium user experience
- Barrier-free design for easy access

### FLEXIBLE APPLICATION

- · Flexible configuration of user terminals, serving up to 8 vehicles simultaneously
- · Compatibility with PV-ESS system reserved

Model	IDC480E - Power Cabinet			
AC input				
Grid voltage	3 / N / PE, 400 Vac ( ± 10 % )			
Nominal grid frequency	50 Hz / 60 Hz			
Rated input current	770 A			
Power factor	≥ 0.99			
Standby power	≤ 100 W			
Earthing system	TN-C, TN-S, TN-C-S, TT			
THDi (Total harmonic distortion)	< 5 % at full output power			
DC output				
Max output power	480 kW			
Output voltage range	200 Vdc to 1000 Vdc			
Number of output	Max. 8			
Max. Efficiency	96.5 %			
General data				
Dimensions (W*H*D)	900 mm * 2200 mm * 1380 mm			
Weight	1200 kg			
Operating temperature	-35 °C - 55 °C			
Operating humidity range	5 % - 95 % ( non-condensing )			
Operating altitude	≤ 2000 m			
	≤ 65 dB (A)			
Noise (typical)	at 1m distance / 25 °C, at full output power			
Mechanical impact protection	IK10 ( enclosure )			
Enclosure rating	IP65			
Anti-corrosion degree	C5			
Communication				
Communication interface	4G / Ethernet			
Communication interface	OCPP 1.6 J			
Communication protocol (charger-to-CSMS)	Ready for OCPP 2.0.1			
User interface	Neday for Cor 1 2.0.1			
Emergency stop	Yes			
Display	LED indicator			
Protection	LED Illuicator			
Over/Under voltage protection	Yes			
	Yes			
Over temperature protection	Yes			
Over temperature protection	Yes			
Leakage protection				
Surge protection	Yes			
Short circuit protection	Yes			
Overvoltage category	III			
Norm and certification				
Compliance	ETSI / EN 300 328, EN 300 330, EN 301 489-1 / 3 / 17 / 52, ETSI / EN 301 908-1 / 13, EN 50665, E			
·	/ EN IEC 61851-1, BS / EN IEC 61851-21-2, BS / IEC EN 61851-23 / 24, EN IEC 62311			
Warranty	2 years ( standard )			

DC output  Connector type  User terminal cable configuration  Communication to EV	CCS2 Air cooled user terminal: dual cable / single cable ( optional )	
User terminal cable configuration	Air cooled user terminal: dual cable / single cable ( optional )	
<u> </u>		
<u> </u>		
Communication to EV	Liquid cooled user terminal: single cable	
communication to Ev	DIN70121, ISO15118	
Max.output power	Air cooled connector: 240 kW	
Max.output power	Liquid cooled connector: 480 kW	
Output voltage range	200 Vdc - 1000 Vdc	
Max.output current	Air cooled cable: 250 A / 400 A ( boost to 500 A )	
Max.output current	Liquid cooled cable: 500 A	
Energy metering	MID-certified meter integrated	
Lifetgy metering	Eichrecht / PTB-certified meter integrated (optional)	
General data		
Dimensions (W*H*D)	Air cooled user terminal: 430 mm * 1800 mm * 450 mm	
, ,	Liquid cooled user terminal: 520mm * 1800 mm * 450 mm	
Weight	130 kg	
Cable length	Air cooled cable: 5 m / 7 m (optional)	
<u> </u>	Liquid cooled cable: 5 m	
Operating temperature range	Air cooled user terminal: -35 °C - 55 °C	
	Liquid cooled user terminal: -30 °C - 50 °C	
Operating altitude	≤ 2000 m	
Operating noise level	≤ 60 dB (A)	
	at 1m distance / 25 °C, at full output power	
Mechanical impact protection	IK10 ( enclosure )	
Enclosure rating	IP65	
Anti-corrosion degree	C5	
User interface		
User authentication	RFID-card / Plug & play / Auto-charge (standard)	
Dil	Plug & charge / Debit or credit-card (optional)	
Display	10-inch color touch screen	
RFID card system	ISO/IEC 14443A/B / ISO/IEC 15693 / NFC	
Emergency button	Yes	
LED Display  Cable management system	Yes Yes	
Configuration	res	
Software update	Over-the-air update	
Software apacte	English ( standard )	
Multilanguage system	Other languages available by firmware upgrade	
Protection	5 5	
Over/Under voltage protection	Yes	
Overload protection	Yes	
Over temperature protection	Yes	
Leakage protection	Yes	
Surge protection	Yes	
Short circuit protection	Yes	
Overvoltage category	III	
Norm and certification		
Compliance	ETSI / EN 300 328, EN 300 330, EN 301 489-1 / 3 / 17 / 52, ETSI / EN 301 908-1 / 13, EN 50665, E / EN IEC 61851-1, BS / EN IEC 61851-21-2, BS / IEC EN 61851-23 / 24, EN IEC 62311	
Warranty	2 years ( standard )	

 $\fbox{$ @ 2024 \, Sungrow \, Power \, Supply \, Co., \, Ltd. \, All \, rights \, reserved. \, Subject \, to \, change \, without \, notice. \, Version \, 3 \, } }$ 

# SH15/20/25T

## Hybrid Three Phase Inverter







#### **FULL BACKUP**

- · Built-in 63 A bypass for whole home backup
- 10 ms seamless switch
- Peak output up to 36500 VA (10 s) in backup mode (SH25T)



#### FLEXIBLE APPLICATION

- Support 100 % unbalance output in backup and on grid mode
- Max. 16 A DC input current per string
- 50 A fast charge / discharge current



#### FRIENDLY INSTALLATION

- Plug & Play installation
- Quiet operation for indoor or outdoor installation



#### SAFE AND DURABLE

- Support precise AFCI
- IP65/C5

Type designation	SH15T	SH20T	SH25T		
Input (DC)					
Recommended max. PV input power	30000 Wp	40000 Wp	50000 Wp		
Max. PV input voltage *		1000 V			
Min. PV input voltage / Startup input voltage					
Rated PV input voltage		150 V / 180 V 600 V			
MPPT operating voltage range **					
No. of independent MPP trackers		150 V - 950 V 3			
No. of PV strings per MPPT		2/2/1			
Max. PV input current		80 A ( 32 A / 32 A / 16 A )			
Max. DC short-circuit current		100 A ( 40 A / 40 A / 20 A )			
Max. current for input connector		30 A			
Battery data		30 A			
Battery type		Li ion battony			
Battery voltage range		Li-ion battery			
		100 V - 700 V			
Max. charge / discharge current ***		50 A / 50 A			
Max. charge / discharge power	30000 W / 15000 W	30000 W / 20000 W	30000 W / 25000 W		
Input and Output (AC)					
Max. AC power from grid ****		43000 VA			
Rated AC output power	15000 W	20000 W	25000 W		
Max. AC output apparent power	15000 VA	20000 VA	25000 VA		
Max. AC output current	22.8 A	30.4 A	37.9 A		
Rated AC voltage	3/N/PE,	220 V / 380 V ; 230 V / 400 V; 24	40 V / 415 V		
AC voltage range		270 V - 480 V			
Rated grid frequency		50 Hz / 60 Hz			
Grid frequency range		45 Hz - 55 Hz / 55 Hz - 65 Hz			
Harmonic (THD)		< 3 % ( of rated power )			
Power factor at rated power / Adjustable power factor	>	0.99 / 0.8 leading to 0.8 laggir	ng .		
Feed-in phases / connection phases		3/3-N-PE	19		
Backup data(on grid mode)		3 / 3-N-PL			
Max. output power for backup load ****		(7000 \\)			
Max. output power for backup load  Max. output current for backup load		43000 W			
		3 * 63 A			
Backup data(off-grid mode)	- / /				
Rated voltage	3 / N / PE, 2	20 / 380 V; 230 / 400 V; 240 / 4	15 V (±2%)		
Rated frequency		50 Hz / 60 Hz ( ± 0.2 % )			
THDV ( @Linear load )		2 %			
Backup switch time		< 10 ms			
Rated output power	15000 W / 15000 VA	20000 W / 20000 VA	25000 W / 25000 VA		
Peak output power *****	25500 W /	32000 W /	36500 W /		
Peak output power	25500 VA ,10 s	32000 VA ,10 s	36500 VA ,10 s		
Efficiency					
Max. efficiency / European efficiency	98.1 % / 97	76%	98.2 % / 97.8 %		
Protection & Function	56.176757		36.2 70 7 37.6 70		
Grid monitoring		Yes			
DC reverse polarity protection		Yes			
AC short-circuit protection		Yes			
Leakage current protection		Yes			
DC switch (solar)		1/			
, ,		Yes			
Surge protection		DC Type II / AC Type II			
PID zero		Yes			
Battery input reverse polarity protection		Yes			
General data					
Topology (solar / battery)	Ti	ransformerless / Transformerle	ess		
Degree of protection		IP65			
Dimensions (W * H * D)		620 mm * 480 mm * 245 mm			
Weight	38 kg		40 kg		
Mounting method		Wall-mounting bracket			
Operating ambient temperature range		-25 °C - 60 °C			
Allowable relative humidity range(Non-condensing)		0 % - 100 %			
Cooling method	Natural conv		Fan cooling		
Max. operating altitude	Natural Corre		r arr cooning		
Noise(Typical)	35 dB ( A	2000 m	50 dB (A)		
	35 UB ( A		30 UD (A)		
Display		LED			
Communication		RS485, WLAN, Ethernet, CAN			
DI/DO		DI * 4 / DO * 2 / DRM0			
DC connection type	MC4 compatible connector (PV,Max.6 mm²) /Plug and play connector (battery, Max.10 mm²				
AC connection type	Plug and play connector ( Max.16 mm² )				
• •		N 60 (FF ) 150 (350F ) 50 (0336	IEC COOOD EN EEON CICDE N		
Compliance	IEC / EN 62109, IEC 61000-6, E	N 62477-1, IEC 61727, IEC 62116	, IEC 62920, EN 55011, CISPR 11,		

<sup>\*</sup> Input voltage exceeding the MPPT operating voltage range triggers inverter protection

 $\fbox{$ @ 2024 \, Sungrow \, Power \, Supply \, Co., \, Ltd. \, All \, rights \, reserved. \, Subject \, to \, change \, without \, notice. \, Version \, 3 \, }$ 

<sup>\*\*</sup> Please refer to the user manual for the full load MPPT voltage range

<sup>\*\*\*</sup> Depending on the connected battery

 $<sup>\ ^{****}</sup>$  Please refer to the user manual and modify the settings based on actual load power

<sup>\*\*\*\*\*</sup> Can be reached only if PV and battery power is sufficient

# SBH100/150/200/ 250/300/350/400

High Voltage LFP Battery









- Up to 50A continuous charging and discharging current, 8 modules unit power up to 28 kW
- Up to 100 % usable energy



#### SAFETY

- · Lithium iron phosphate Battery
- · Multi-stages protection design and extensive safety certification

### **FLEXIBILITY**

- Extendable during lifetime
- 10-40 kWh capacity range



#### **EASY INSTALLATION**

· Plug and play, no cable needed between battery modules

Type designation	SBH100	SBH150	SBH200	SBH250	SBH300	SBH350	SBH400
Technical properties	2 modules	3 modules	4 modules	5 modules	6 modules	7 modules	8 modules
System data	2 modules	3 modules	4 modules	5 modules	orriodules	/ modules	8 modules
Battery type			LiFe	PO4 Prismatic	Cell		
Battery module				5.0 kWh , 45 kg			
Energy (useable) *	10.0 kWh	15.0 kWh	20.0 kWh	25.0 kWh	30.0 kWh	35.0 kWh	40.0 kWh
Nominal voltage	140.8 V	211.2 V	281.6 V	352.0 V	422.4 V	492.8 V	563.2 V
Rated DC power	7.04 kW	10.56 kW	14.08 kW	17.60 kW	21.12 kW	24.64 kW	28.16 kW
Operating voltage	118.8V-160.6V	178.2V-240.9V	237.6V-321.2V	297V-401.5V	356.4V-481.8V	415.8V-562.1V	475.2V-642.4V
Max. charging/discharging current: continuous	50 A						
Depth of discharge	Mary 100 % DOD (annulla)						
Short circuit current	Max. 100 % DOD ( settable ) 3500 A						
Display	SOC indicator . Status indicator						
Communication interface	CAN						
Protection				C/ (1 V			
Over/under voltage protection				Yes			
Over current protection				Yes			
Over/under temperature protection				Yes			
DC breaker				Yes			
General data							
Dimensions (W*H*D)	675 * 580 *	675 * 740 *	675 * 900 *	675 * 1060 *	675 * 1220 *	675 * 1380 *	675 * 1540 *
	350 mm	350 mm	350 mm	350 mm	350 mm	350 mm	350 mm
Weight	106 kg	151 kg	196 kg	241 kg	286 kg	331 kg	376 kg
Installation location	Indoor / Outdoor						
Mounting method	Floor stand						
Operating ambient temperature range	Charge: 0°C - 50°C Discharge: -20°C - 50°C						
Degree of protection				IP55			
Allowable relative humidity range			0 % -	95 % no conde	nsing		
Max. operating altitude				Max. 2000 m			
Cooling method	Natural convection						
Certificates	CE, CEC, IEC 62619, IEC 62040, UN 38.3, VDE 2510-50, IEC 62477, IEC 63056						
Warranty**				10 Years			

<sup>\*</sup>Test conditions: 25 °C, 100 % depth of discharge (DOD), 0.2C charge&discharge

<sup>\*\*</sup> Refer to battery warranty letter for conditional application

# **Sungrow Charging Management System**

The iEnergyCharge Management Platform is a charger management software system by integrating IoT, big data, and Al technologies. It is designed to efficiently empower the entire lifecycle operation and maintenance of charger, based on comprehensive monitoring services and excellent user experience.





#### User Management

Supports multi-level user management, role permissions assigned in the backend, meeting various demands of different users.

#### Station Management

Allows batch devices accessing, flexibly management for single cluster stations, covering full-scenario station monitoring.

#### · Multi-dimension Monitoring

Collect full-cycle data, continuously monitor chargers operations, supporting multi-dimensional data statistics.

#### Intelligent Alerts

Analysis massive data, active alarm for abnormal data, self-training Al models and detect fault early.

#### · Efficient Operation & Maintenance

Presents rich charts overview, global search with a single click, simplified management and efficient operation.

## iEnergyCharge App

The iEnergyCharge App is a charger management mobile terminal application, especially designed for terminal customers, based on intelligent operational control and portable user experience, and realise highly efficiency services for full-scenario charging.

#### · Quick Access

Charging station building conveniently, intelligent QR scanning, and one-click access.

#### Device Sharing

Flexible management, multi-user access, and energy usage statistics.

#### · Smart Charging

Appointment charging, power adjustment, and message notifications.

#### · Efficient Operation & Maintenance

Near-end monitoring, parameter setting, and firmware upgrading.

	iEnergyCharge		
Client enviroment			
Lowest browser version	Chrome 65(recommended),Safari 11, Firefox 60		
Lowest system version	Android 5.0, iOS 13.0		
Languages	Chinese,English,German,French,Spanish,Italian,Dut ch,Norwegian		
Browser resolution	1920 * 1080 (recommended), 1366 * 768		
System Parameters			
System reliability	99.99%		
Protocol	OCPP1.6、OCPP2.0		

## iSolarCloud

Remote Monitoring and O&M Platform





## (-)(j)(-)

#### FLEXIBLE AND FRIENDLY

- Centralized power plant management, optimized OPEX
- Simple network infrastructure, fastplatform deployment
- Flexible data access, Web portal and App



#### SIMPLE AND EFFICIENT

- Full plant supervision via muti-dimensional analysis, automated reports
- Accurate positioning of faults, quick trouble shooting, realtime push of information, reducing time to resolve faults
- Parameter setting, firmware updates, smart IV curve diagnosis
- Support of plant maintenance by remote Web access of local data logger / SCADA



#### SAFE AND RELIABLE

- Hierarchicalaccess management
- Cyber security and redundant data storage overthe lifecycle of plants, certified data security
- · Full log for trace and audit

Type designation	iSolarCloud
Monitoring Device	
Device type	Inverter, combiner box, meteo station, energy meter, transformer and other plant devices
Monitoring Capacity	More than 100 GW (scalable)
Data Collection	
Time interval	5 minutes
General Data	
Language	Chinese, English, German, French, Spaish, Portuguese, Italian, Dutch, Polish, Japanese, Korean, Vietnamese, Traditional Chinese
Data storage time	> 25 years
Storage capability	> 100PB
System reliability	99.99%
Minimum Web requirements	
Browser	IE 11, Chrome 65, Safari 11, Firefox 60
Resolution	1366 * 768, 1920 * 1080 recommended
Minimum Operating Environment for App	
Dimensions (W * H)	1920 * 1080, 2001 * 1125, 1280 * 720
Mounting type	Android 5.0, iOS 10.0

## **Eichrecht Certification**

#### Eichrecht Module D



#### Eichrecht Module B








Sungrow DC charging stations achieved certification under the rigorous German Eichrecht standard. This milestone, accompanied by the certification of Module B and Module D, underscores our product's strength and team's professionalism.

Eichrecht certification, the latest German measurement method, ensures the precision and accountability of energy measurement in charging stations. It's crucial for accurate cost calculation and data recording, meeting mandatory regulatory standards for local operators.

Moving forward, our teams will continue collaborating to enhance our product's competitiveness and strive to create world-class charging solutions.

## **DC Chargers Certification**



## **AC Chargers Certification**



## **WEEE Certification**

Sungrow has registered WEEE number to ensure that we fulfill product responsibility and all E-waste will be recycled/re-used and effectively managed.







## **Subsidy&List**





UK

UK





France

Ireland





Italy

Germany

## **SUNGROW Service**

SUNGROW has always kept the serving concept of custom orientation. By means of rigorous training, company has forged a team of professionals with high efficiency. With certificate of proven skills and knowledges, service teams can guarantee service quality and safety. Relying on the complete global service network, SUNGROW sustains stable operations of the projects and brings more profits for clients constantly.

#### Pre-sales/under-sales service

Project consulting PV plant experience Training and guidance Technical support Installation & debugging Intelligent services

#### After-sales service and in-depth service

System online monitoring Tour- inspection & upgrading Maintenance

Generation performance evaluation and optimization

Cloud platform service

#### Service response time





SUNGROW services cover more than 50% of the world's countries and regions

Service Centers

**515**GW+

Accumulatively Warranted Power Plants Capacity



## **Project References**



Semi-public EV charging station in Burgenland, Austria





Highway fast EV charging station in Bern, Austria





Highway fast EV charging station in Ezero, Bulgaria



45

SUNGROW



DC fast EV charging station in Moormerland, Germany







Public EV charging station



in Australia



EV charging station for taxi in Coburg, Germany



BYD European HQ EV charging station in Schiedam, Netherlands



Semi-public EV charging station in Cyprus, Greece





Seaside resorts charging station in Sozopol, Bulgaria



Resort EV charging station in Crete, Greece





Police EV charging station in Muri, Switzerland Hardware store chain EV charging station in Groningen, Netherlands





Medical center EV charging station in Razgrad, Bulgaria



Sunny beach EV charging station in Bulgaria



Workplace EV charging station in Herentals, Belgium



Warehouse EV charging station in Sydney, Australia





Factory EV charging station in Pernik, Bulgaria — Office EV charging station in Australia





Swimming pools EV charging station in Temse, Belgium



Residential EV charging station in Dubai, UAE








Residential charging station in London, England Residential charging station in Pamplona, Spain





Office area EV charging station in Munich, Germany

Semi-public PV + ESS+ Charger station in Prato, Italy





Residential PV+ESS+Charger station, Germany





Laboratory charging station in Delft, Netherlands





Residential charging station in Milton Keynes, England



52 51



Highway service area PV+ESS+Charger station in Anhui province, China



PV+ESS+Charger station in Sungrow HQ in Hefei,China





Leshui public fast EV charging station in Anhui province, China



The first on-street parking EV charging station in Shanghai, China





Tangxihe Park fast EV charging station in Anhui province, China



Baoan Fengtang fast EV charging station in Shenzhen, China



